

# Indian Journal of Agriculture and Allied Sciences

A Refereed Research Journal

ISSN 2395-1109 Volume: 1, No.: 1, Year: 2015

## A COMPARATIVE STUDY OF SPORTS COMPETITION ANXIETY BETWEEN THE ATHLETES OF TRACK AND FIELD EVENTS

### Ruchi Srivastava\* and Dr. Rajendra Prasad\*\*

\*Research Scholar and \*\*Associate Professor, Department of Kayachikitsa, Faculty of Ayurveda, Institute of Medical Sciences, Banaras Hindu University, E-mail: ruchisrivastavabhu@gmail.com

Abstract: The purpose of the study was to find out the difference of sports competition anxiety between the athletes of track and field events. The subjects for the present study were selected from B.H.U. The total number of subjects for the present study was 20 athletes (5 male & 5 female from track event and 5 male & 5 female from field events). The data was collected with the help of questionnaire for psychological variable i.e., Sports competition anxiety. The questionnaire developed was introduced for the collection of data. The level of significance chosen was 0.05 and degree of freedom was 8. There was no significant difference between athletes of track and field events in relation to sports competition anxiety. Key Words: sports competition anxiety, Athletes, Track, Field

Introduction: Anxiety be positive may motivating force or it may interfere with successful athletic performances. As a positive motivating force it can be instrumental in motivating the athlete to work harder to find new and better ways to improve performances and to help set goals. The athlete who utilises his anxiety in this way will seek out ways to improve himself. This not only reduces his anxiety but helps him increase his athletic skills and selfconfidence.<sup>[1]</sup> As a negative motivator anxiety may interfere with productive as well as constructive thinking. Athletes may attempt to handle anxiety by denying the need to work hard. <sup>[2]</sup> This can lead to the development of poor work habit or athletic techniques. These often lead to failure and, in turn, lack of confidence and increased anxiety.<sup>[3]</sup>

#### Methodology

The subjects for the present study were selected from B.H.U. The total number of subjects for the present study was 20 athletes (5 male & 5 female from track event and 5 male & 5 female from field events).

**Selection of Tool:** The psychological variables were measured by (SCAT) as they are considered most reliable and valid for the purpose.

Administration of Tool: The sports competition anxiety test (SCAT) contains fifteen items. Subjects asked to indicate about their feelings during sports and game and response to each item using a three point ordinal scale (hardly ever, sometimes, or often). Ten of the items (2,3,5,6,8,9,11,12,14,15) assess individual differences in competitive trait anxiety; five spurious items (1,4,7,10,13 are not scored) were also included to reduce possible bias responses. Total score might for the SCAT ranged from 10 (low competitive trait anxiety) to (30 highest competitive trait anxiety).<sup>[4]</sup>

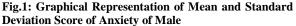
#### **Result of the Study**

The results pertaining to analysis of data between pertaining to comparison of the Psychological variables <sup>[5]</sup> i.e. Sports competition anxiety between Track and Field events. Descriptive Statistics and Independent sample t - test was used. The data pertaining to the results of analysis of students have been presented through the table No.1-2. It is evident from Table-1 that the calculated t-value (2.111) is less than the tabulated t-value at d.f. (2.306) which means that there is no significant difference between the mean scores of Track and Field events in relation to Anxiety.

 Table-1: Comparison of Anxiety between male track and field events

neu events						
Event	Ν	Mean	S.D	t-value		
Track	5	18.4000	2.88097	2.111		
Field	5	21.4000	134164			

Significant at 0.05 level, Tabulated t-value required to be significant at d.f. (8) = 2.306



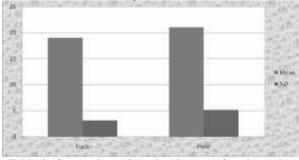


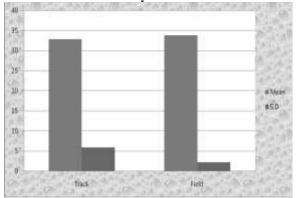
 Table-2: Comparison of Anxiety between female track and field events

Event	Ν	Mean	S.D	t- value
Track	5	19.0000	3.08221	0.745
Field	5	21.0000	5.14782	_

Significant at 0.05 levels, Tabulated t-value required to be significant at d.f.(8) = 2.306

It is evident from Table-1 that the calculated t-value (0.745) is less than the tabulated t-value (2.306) which means there is no significant difference between the mean scores of Track and Field events in relation to Anxiety.

Fig.2: Graphical Presentation of Mean and Standard Deviation Score of Anxiety of Female



#### **Summary & Conclusion**

**Summary:** The objective of the study was to compare the athletes from Track event in relation to their sports competition Anxiety. Further the second objective of the study was to compare the athletes from Field events in relation to their sports competition Anxiety. <sup>[6]</sup>

For the purpose of the study 20 Athletes (10 Track event and 10 Field events) were selected for this study. The age of the subjects ranged from 18 to 25 years and all were regular students of the university. The data pertaining to the psychological characteristics were collected from the subjects belonging to Banaras Hindu University.<sup>[7]</sup>

The data were collected by application of the questionnaire for psychological variables with the help of questionnaire. The data collected were analyzed with the help of Mean, Standard Deviation and finally the mean for two groups were analyzed and compared with the help of another technique called independent sample t-test, which was evaluated and compared for the purpose of finding significance relationship. The level to find out significant relationship was set at 0.05 levels.

The result of the present study shows there is no significant difference between athletes of track and field events in relation to sports competition Anxiety. The present study was also supported by the following studies conducted in the past. <sup>[8]</sup>

**Conclusion:** From above observations of the study it is hereby concluded that: There is no significant difference between athletes of track and field events in relation to sports competition Anxiety.

#### References

- 1. Jones, G. & Swain, A. (1992).*Intensity and direction as dimensions of competitive state anxiety and relationship with competitiveness.* .Perceptual and motor skills, 74 (2), 467-72.
- 2. George, M (2008). A study of examine the relationship between athlete anxiety and perceived coaching behaviors among varsity Basketball player.s Memorial University of New found land (Canada),134 AAT MR47869.
- 3. Jones & Graham. (1995). More than just a game: Resurch development and issue in competitive anxiety in sport. *British Journal of Psychology*, 86(4), 449-478.
- 4. Guillen, F. & Sanchez, R.(2009). Competitive anxiety in expert female athletes : sources and intensity of anxiety in National Team and First Division Spanish basketball players .Perceptual and motor skills, 109 (2), 407-1
- 5. Alderman, Richard B.(1974). *Psychological Behaviors in Sports*. London, W.B. Saunders company.
- 6. Beker, J., Cote, & Hawes, R. (2002). The relationship between coaching behaviors and sport anxiety in athletes. *Journal of Science & medicine in sport*, 3 (2).110-9.
- 7. Singh, Agyajit, (1992). Sports Psychology: A study of Indian Sportsman. Delhi, Friends Publication.
- 8. Burton, D. (1988). Do anxious swimmers swim slower? Re- examining the elusive anxietyperformance. *Journal of sport psychology*, 10, 45-61

#### ANNEXURE

Sport Competition Anxiety Test (SCAT)

Assessing Your Anxiety Read each statement below, decide if you "Rarely", "Sometimes" or "Often" feel this way when competing in your sport, tick the appropriate box to indicate your response.

### Really Sometimes Often

1.	Competing against others is socially enjoyable		
2.	Before I compete I feel uneasy		
3.	Before I compete I worry about not performing well		
4.	I am a good sportsman when I compete		
5.	When I compete, I worry about making mistakes		
6.	Before I compete I am calm		
7.	Setting a goal is important when competing		
8.	Before I compete I get a queasy feeling in my stomach	n	
9.	Just before competing, I notice my heart beats faster th	han usual	
10.	I like to compete in games that demands a lot of physi	cal energy	
11.	Before I compete I feel relaxed		
12.	Before I compete I am nervous		
13.	Team sports are more exciting than individual sports		
14.	I get nervous wanting to start the game		
15.	Before I compete I usually get uptight		

Athlete's Name

SCAT Score

Less than 17You have a low level of anxiety 17 to 24 You have an average level of anxiety More than 24 You have a high level of anxiety